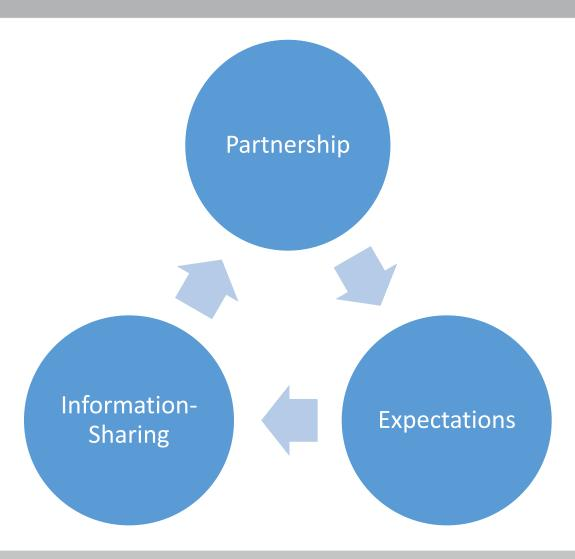


What is Today About?



Partnership




Feedback

Feedback is the Breakfast of Champions

—Ken Blanchard





Results of Feedback

- Consistency
- Flexibility
- Win Win Attitude
- Process Improvements





The simple act of caring can transform an experience.

Target



GSFIC – Vision and Mission

Vision

To be the State's premier resource for financial and construction management services.

Mission

Building Georgia's future by providing financial and construction management with the highest level of customer service, integrity, fairness and efficiency.



Our Purpose

Financing and Investment Division

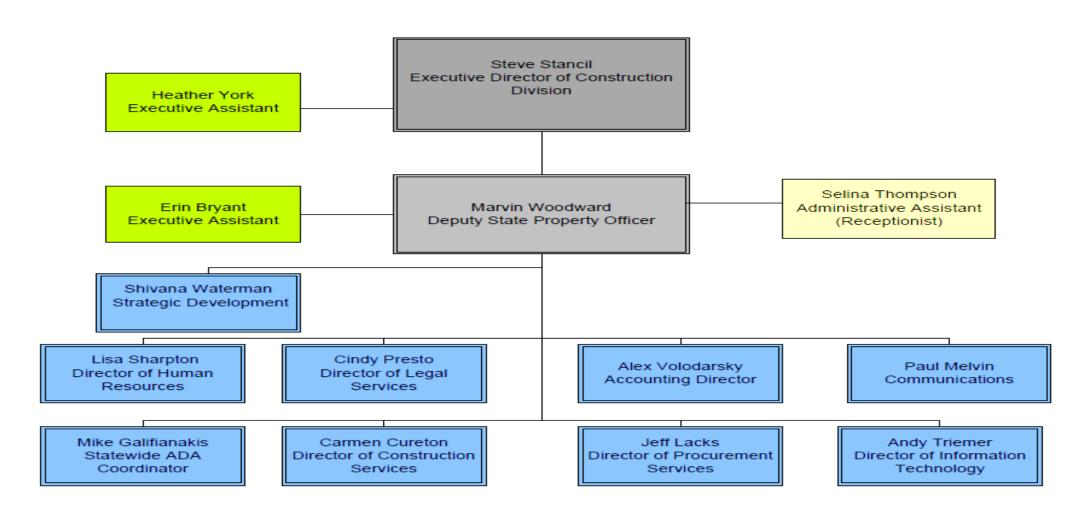
- Planning, scheduling, selling and delivery of general obligation bonds
- Investment and accounting of bond sale proceeds
- One of 11 Triple AAA Bond Rated States



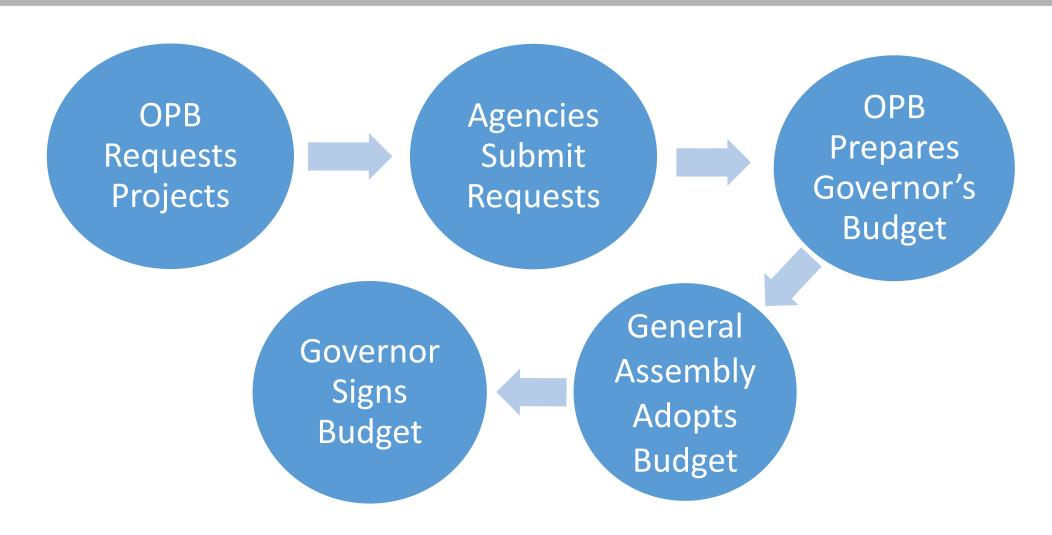
Construction Division

- Manage General Obligation Bond Funded Capital Projects for State Agencies and Authorities
- Disburse Bond Proceeds
- Provide support services for Fire Marshall's Office

GSFIC Executive Team



General Obligation (GO) Bond Request Cycle



June 2016 Bond Sale

\$720,165,000	General Obligation Bonds	2016A
\$199,870,000	General Obligation Bonds	2016B (Federally Taxable)
\$106,760,000	Premiums	

\$1,026,795,000 Total Funding Available

Bond Funding Breakdown by Agency

Board of Regents	\$287,585,000
Dept. of Education	\$253,955,000
Technical College System	\$125,895,000
Dept. of Transportation	\$108,025,000
Dept. of Corrections	\$46,655,000
Dept. of Natural Resources	\$43,610,000
Dept. of Juvenile Justice	\$23,000,000
Georgia Building Authority	\$8,500,000
Other	\$129,570,000
Total	\$1,026,795,000

TCSG – FY2017 Bond Funded Projects

Lanier Technical College – Hall County	\$48,270,000
New Campus	
Southern Crescent Technical College – Henry County	\$16,175,000
Industrial Technology Building	
North Georgia Technical College – Habersham County	\$12,545,000
Construction Technology & Economic	
Development Center	
Career Academies – Statewide	\$10,000,000

BOR – FY2017 Bond Funded Projects

Columbus State University – Academic Building	\$10,370,000
Georgia Southern University – Academic Building	\$27,600,000
Albany State University – Fine Arts Center	\$19,800,000
University of West Georgia – Biology Building	\$18,975,000
University of North Georgia – Convocation Center	\$29,300,000
Georgia Highland College – Academic Building	\$17,700,000
Atlanta Metropolitan State College – Student Center	\$6,500,000

BOR – FY2017 Bond Funded Projects

Georgia State University – Student Learning Center \$

\$5,200,000

Kennesaw State University – Academic Learning Center

\$2,500,000

Georgia Gwinnett College – Academic Building

\$1,100,000

Georgia College and State University -

\$900,000

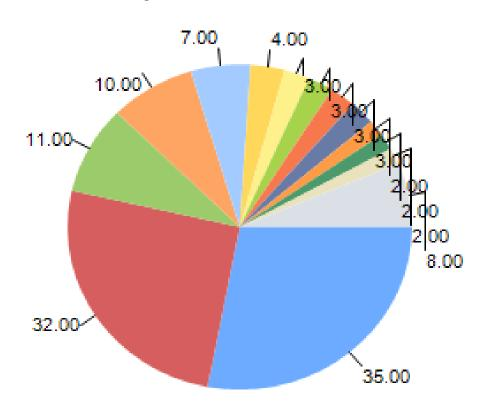
Terrell and Kilpatrick Hall Renovation

State Agencies – FY2017 Bond Funded Projects

DOT – Bridge Repair – Statewide	\$100,000,000
Soil and Water – Flood Control–Statewide	\$6,700,000
Dept. Natural Resources – Statewide	\$19,250,000
Dept. of Corrections – Metro State Prison	\$13,735,000
GBI – Design Crime Lab–Chatham County	\$1,015,000
GBA – Judicial Building Demolition	\$6,500,000
GWCC – Amphitheater Construction	\$3,000,000
GRTA – Xpress Capital Projects–Atlanta Region	\$5,000,000

Breakdown – All Projects by State Agency

125 Active Projects



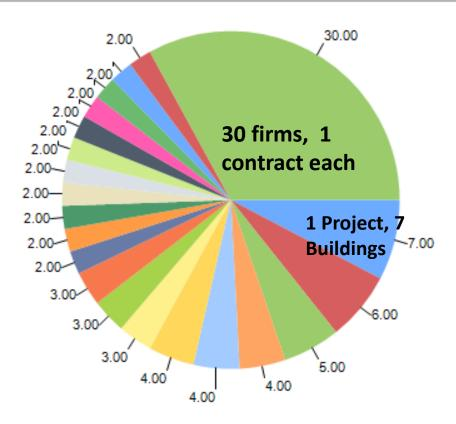
- Technical College System of Georgia
- Board of Regents of the University System of Georgia
- Department of Education
- Soil and Water Conservation Commission
- Department of Transportation
- Georgia Department of Agriculture
- Department of Corrections
- Department of Juvenile Justice
- Georgia Building Authority
- Georgia Department of Behavioral Health & Develop
- Department of Economic Development
- Department of Human Services
- Georgia Bureau of Investigation
- Other

GSFIC-Managed Projects

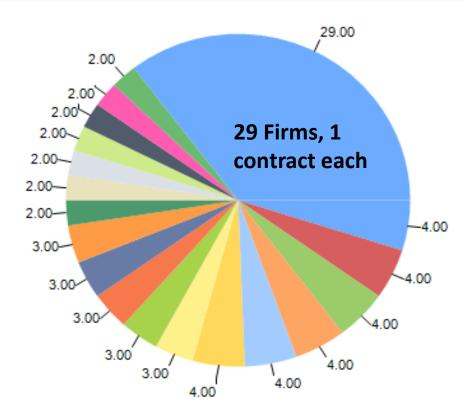
As of July 2016

Delivery Method	No. Projects	Design, FFE, Inspections, Etc.	Construction Contract	Total Budget
CM/GC	47	\$169,253,407	\$401,760,805	\$571,014,212
Design-Build	12	\$38,803,103	\$59,170,562	\$97,973,665
Design-Bid-Build	61	\$71,723,899	\$156,949,560	\$228,673,459
Task Order Contract	3	\$0	\$216,284	\$216,284
Other	1	\$54,450	\$543,668	\$598,118
TOTALS	124	\$279,834,859	\$618,640,879	\$898,475,738

Breakdown –Design and Construction Contracts

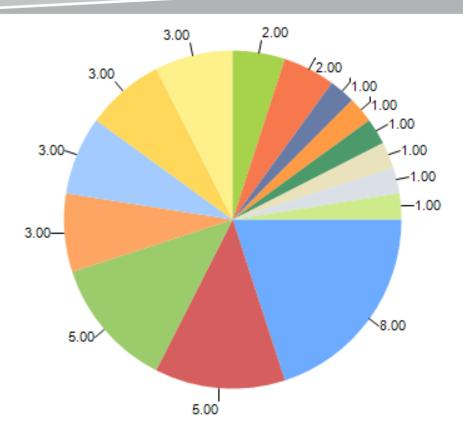


85 Design Contracts-51 Firms

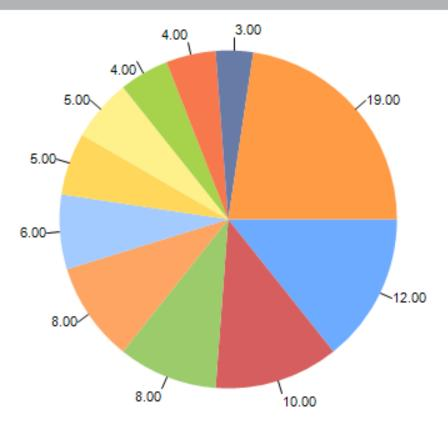


82 Construction Contracts-47 Firms

Breakdown – Commissioning and Special Inspection Contracts



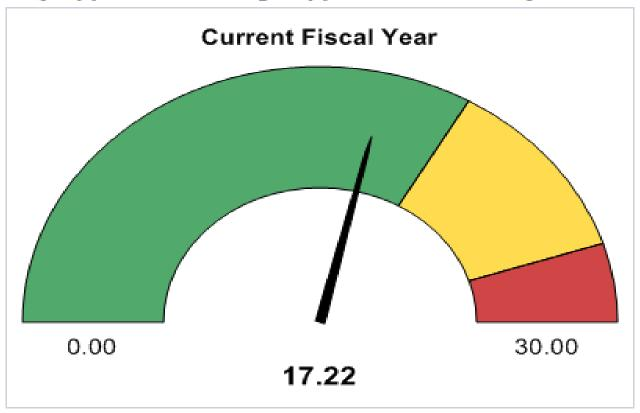
41 Commissioning Contracts-15 Firms



84 Special Inspection Contracts- 11 Firms

Pay Application Approval Time for FY2016

Pay Application Average Approval Time (In Days)

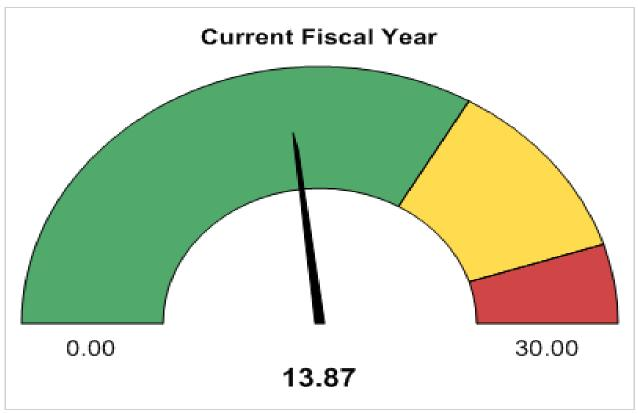


Target - 20 Days; Yellow - 27 Days

Pay Application	Total Records	333.00

Invoice Approval Time for FY2016

Invoice Average Approval Time (In Days)



Target - 20 Days; Yellow - 27 Days

Invoice Approval Total Records 1,238.00

Improvement Areas

- Stay on Schedule with Designs
- Design Buildings based on the available funding
- Design HVAC Systems that can be managed by the End User
- Don't over promise
- Close Strong

Comments & Questions